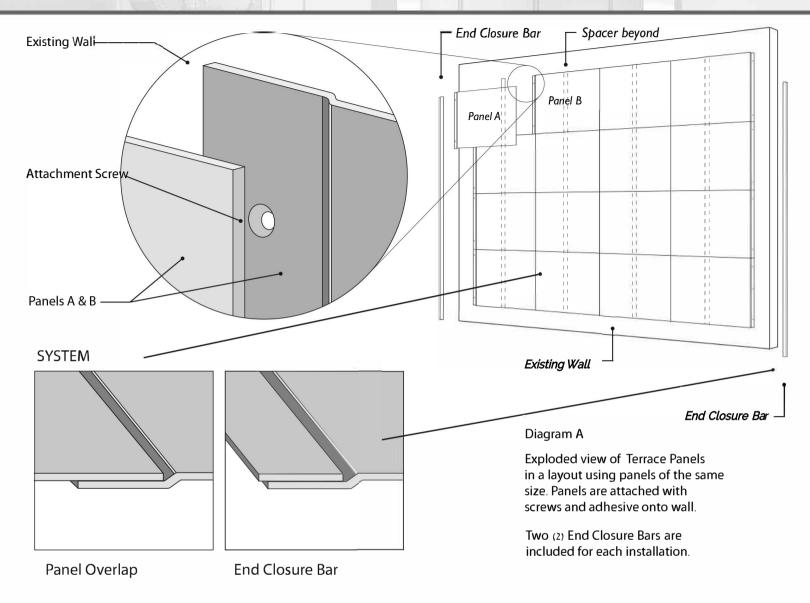
Móz Terrace Panel System

Technical Information





STANDARD FEATURES

- · Complete engineered system, packaged and shipped ready to install
- .090" Aluminum Rigid Panels with lap joint seams
- · Pre-drilled holes for direct hardware fastening.
- · Horizontal or Vertical installation.
- · Unique Móz Color & Grain options.

Applications

- Healthcare
- Hospitality
- Transportation
- Corporate
- Institutional
- Remodels
- **Tenant Improvements**
- **New Construction**

rev. 5/2021

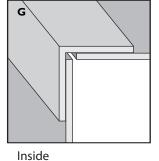
ADDITIONAL OPTIONS

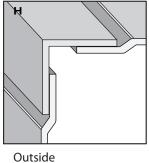
- Baseboard available in stainless steel in flat or 3/4" deep styles (6" high)
- Chair rail available (6" high)

Corner trim (1 1/2" x 1 1/2") Edge trim (1" wide) Panel shapes available in Custom sizes (contact factory). G 90 deg. Inside Corner E Chair Rail F Edge Trim F Edge Trim F Edge Trim F Edge Trim C 90 deg. Inside Corner Flat Base Board ACCESSORIES F C Flat Base Board C Flat Base Board

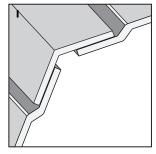
CORNER TRIM

Chair Rail





Edge Trim



Custom (not shown on drawing)

rev. 5/2021