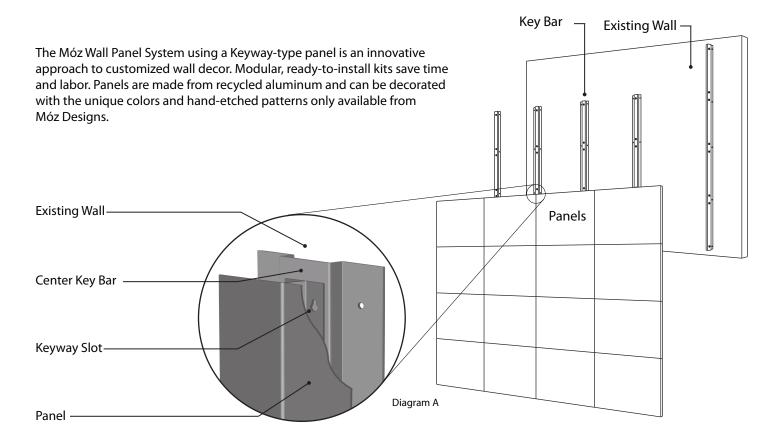
# Móz Wall Panel System - Keyway

Modular panels for Wall Applications







#### Diagram A

**Exploded view of Keyway Panels** in a layout using panels of the same size. Panels are hung onto Key Bars.

Two (2) End Key Bars are included for each installation. The number of Mid Key Bars vary depending on the number of panels and layout of the installation.

# Standard Features

- · Complete engineered system, packaged and shipped ready to install
- · Decorate your panels with any of our Classic Colors and grains
- Protective finishes are available, with gloss and Design and fabrication for exterior matte options
- .090" aluminum thickness
- Horizontal or vertical installation

# **Custom Features**

- · Perforated aluminum and stainless steel base materials also available
- Custom sizes and color matching available
- applications available
- Custom panel shapes

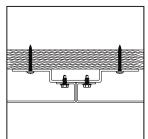
# **Applications**

- Healthcare
- Hospitality
- **Transportation**
- Corporate
- Institutional
- Remodels
- · Tenant Improvements
- **New Construction**

#### Standard Panel Sizes

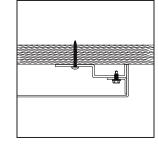
- KP2020
   20" X 20"
- KP2424
   24" X 24"
- KP3232 32" X 32"
- KP3636
   36" X 36"
- KP2030 20" X 30"
- KP2436
   24" X 36"
- KP3248
   32" X 48"
- KP3648
   36" X 48"

# Section Views of Panels and Key Bars

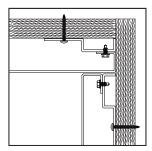


Detail showing a Mid Key Bar attached to plywood with two typical mid panels attached.

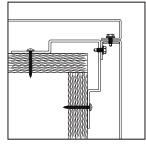
Panels stand 1-1/4" off the wall.



Detail showing an End Key Bar attached to plywood with one outer finished end panel attached.

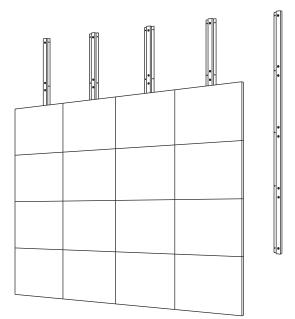


Detail showing two End Key Bars attached to plywood with two typical inner end panels attached.

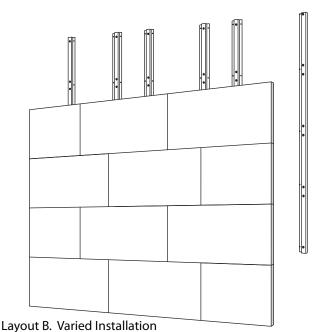


Detail showing a Corner Key Bar attached to plywood with two end corner panels attached.

Sample Layouts: You can install Keyway-type panels in a mix of sizes to suit your space and for visual interest.



Layout A. Square Installation This example uses 16, 24x 36" panels, with 2 End Key Bars and 3 Mid Key Bars.



This example uses 4, 24 x 24"
Panels, 8, 24 x 36" panels, with
2 End Key Bars and 4 Mid Key Bars.

#### Decoration and Finish

All of our materials are specified with a color and a pattern. Móz Metals are available in 14 hand-etched patterns and 25 standard colors. Custom features: Blendz designs and brushed stainless #4. Please contact factory to specify a custom color.

Two types of protective finishes are available for your material including Polycoat, and Exterior grade finish.

#### **Base Option**

Depending on the installation of your product, a toekick, base or other treatment may be desired. Base treatment is only available in 18 ga. stainless steel and is a direct apply product. You may specify a pattern and color for the base to match your product.